



# Connect:

**QCC** Quick Connect Cabinet

0–480VAC, 150A–4000A, up to 100kAIC Specification Sheet & Selection Guide 

# Table of Contents

QCC Overview	
General Description	2
QCC Selection Guide	
Characters & Designations	3
Model Code and Accessory Configuration	4
Weights & Dimensions 400A - 4000A	5
Drawings	
400A - 1200A	
1600A - 4000A	8

-0







Lake Shore Electric's QCC (Quick Connect Cabinet) provides a permanent point of connection to the facility's building load for a portable generator.

Standard Configuration Includes:

-0

- Color–Coded Camlock Receptacles for Temporary Connections
- NEMA 3R Enclosure
- 2-Wire Start Binding Post

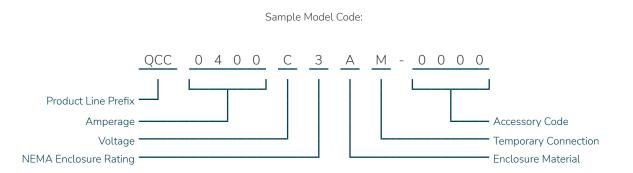
Optional accessories are also available. See the QCC Selection Guide on page 3 for additional details.

Characters & Designations



The QCC product line has a structured, smart-style model code ordering system. The complete model code is built up of 15 customer selected characters. Each character identifies a feature or function of the design. The first eleven characters of the model code define the basic configuration, followed by four characters that identify any accessories.

-0



# QCC Selection Guide

Model Code Configuration



#### <u>Amperage</u>

Standard sizes of the QCC are available in 400A increments through 4000A. Contact the factory for alternate amperages.

#### Table 1: Amperage Codes

Amps	Alpha Numeric
400A	0400
800A	0800
1200A	1200
1600A	1600
2000A	2000
3200A	3200
4000A	4000

#### <u>Voltage</u>

Identification of the voltage determines the color of camlock receptacles (per NEC standard), as well as control voltage circuits and service entrance requirements (when applicable).

#### Table 2: Voltage Codes

Voltage	Phase/Wire	Alpha Numeric
120/240VAC	1 Ph 3W	А
208Y/120VAC	3 Ph 4W	В
480Y/277VAC	3 Ph 4W	С
120/240VAC	3 Ph 4W	G
480VAC	3 Ph 3W	К

#### NEMA Enclosure Rating

-0

The QCC is built with a minimum enclosure rating of NEMA 3R. Additional ratings are listed below.

#### Table 3: NEMA Code

Environmental Rating	Alpha Numeric
NEMA 3R	3

#### Enclosure Material

The standard enclosure material of the QCC is hot rolled steel with a textured ANSI 61 gray powder coat finish. Additional materials are listed below.

Material	Alpha Numeric
Hot Rolled Steel – ANSI 61 Gray Powder Coat	А
Stainless Steel – 304 (#4 Brushed Finish)	С
Stainless Steel – 316 (#4 Brushed Finish)	D

#### Camlock Connection Style

The selection of the camlock style allows for the QCC to be configured with female or male 400A single pole UL 1691 listed receptacles.

#### Table 5: Camlock Style Code

Connection Type	Ampacity	Alpha Numeric
Female	400A	F
Male	400A	М

Model Code Configuration

#### Accessory Code Position 1

The first position of the four-digit accessory code is reserved for future expansion to the QCC product line with 0 being the only available character at this time.

#### Table 6: Accessory Code 1

Description	Alpha Numeric
No Option (For Future Use)	0

#### Accessory Code Position 2

The second position of the four-digit accessory code offers a Phase Rotation Monitor.

• Phase Rotation Monitor uses a blue indicator light for confirmation of proper phasing when connecting a temporary power source.

#### Table 7: Accessory Code 2

Description	Alpha Numeric
No Option	0
Phase Rotation Monitor	2

#### Accessory Code Position 3

The third position of the four-digit accessory code provides the option to add a Kirk Key on the camlock access door.

• Kirk Key on the camlock door consists of a mounting plate and cylinder. The Kirk serial number will be provided at the time of shipment.

#### Table 8: Accessory Code 3

Description	Alpha Numeric
No Option	0
Kirk Key on Door	2

#### Accessory Code Position 4

The fourth position of the four-digit accessory code is reserved for future expansion to the QCC product line with 0 being the only available character at this time.

Table 9: Accessory Code 4

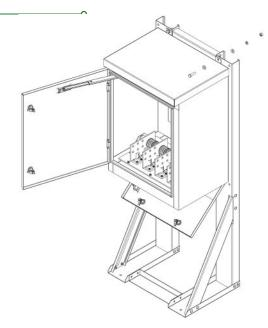
De	escription	Alpha Numeric
N	o Option	0

#### Optional Leg Kit

A leg kit is available for QCC wall mount enclosures, which allows the unit to become free-standing. This kit is sold separately and can be purchased by using the part number below that corresponds to the enclosure material of the QCM.

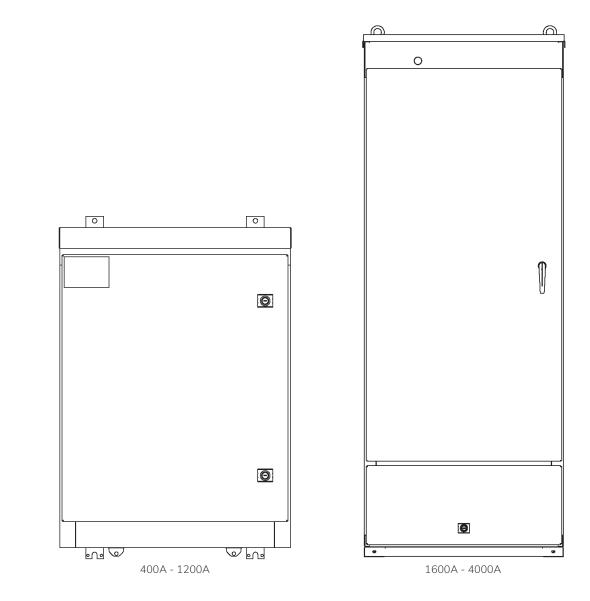
Table 10: Leg Kit

Description	Part Number
Hot Rolled Steel – ANSI 61 Gray Powder Coat	QC-LK-362618-3A
Stainless Steel – 304 (#4 Brushed Finish)	QC-LK-362618-3C
Stainless Steel – 316 (#4 Brushed Finish)	QC-LK-362618-3D



### Weights & Dimensions 400A - 4000A





-0

#### Table 11: Weights & Dimensions <sup>1</sup>

Ampacity	400 - 1200 (Wall Mount Only)	1600 - 4000 (Pad Mount Only)
Height	38"	79"
Width	26"	30"
Depth	20"	35"
Approximate Weight	250 lbs	600 lbs.
Drawing Number <sup>1</sup>	QCC1200-M001	QCC4000-M001

1

Weights and dimensions are not for construction. Please refer to drawing for complete information

## Contact Us



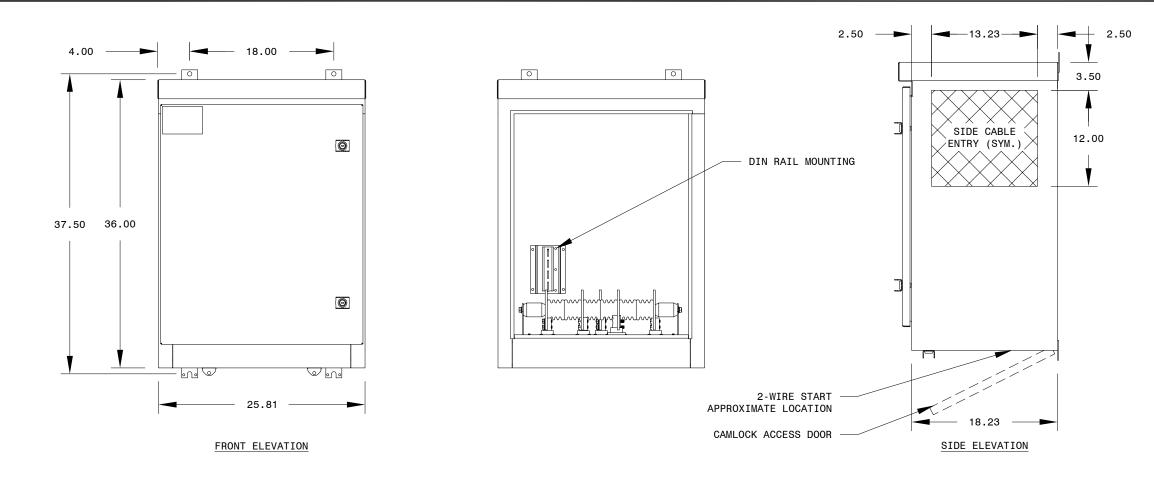
Lake Shore Electric, LLC. 5 Hemisphere Way Bedford, OH 44146

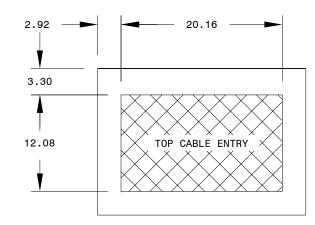
Phone: 440.232.0200 E-Mail: <u>Sales@lake\_shore\_electric.com</u>

www.lseconnect.com/qcc

The information contained in this document is for general information purposes only. While Lake Shore Electric strives to keep the information up to date and correct, it makes no representations or warranties of any kind, express or implied, about the completeness, accuracy, reliability, suitability, or availability with respect to the information, products, services, or related graphics contained in the document for any purpose. Any reliance placed on such information is therefore strictly at your own risk. Lake Shore Electric reserves the right to discontinue any product or service at any time.

0

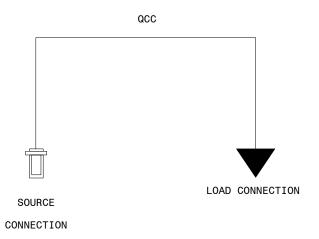




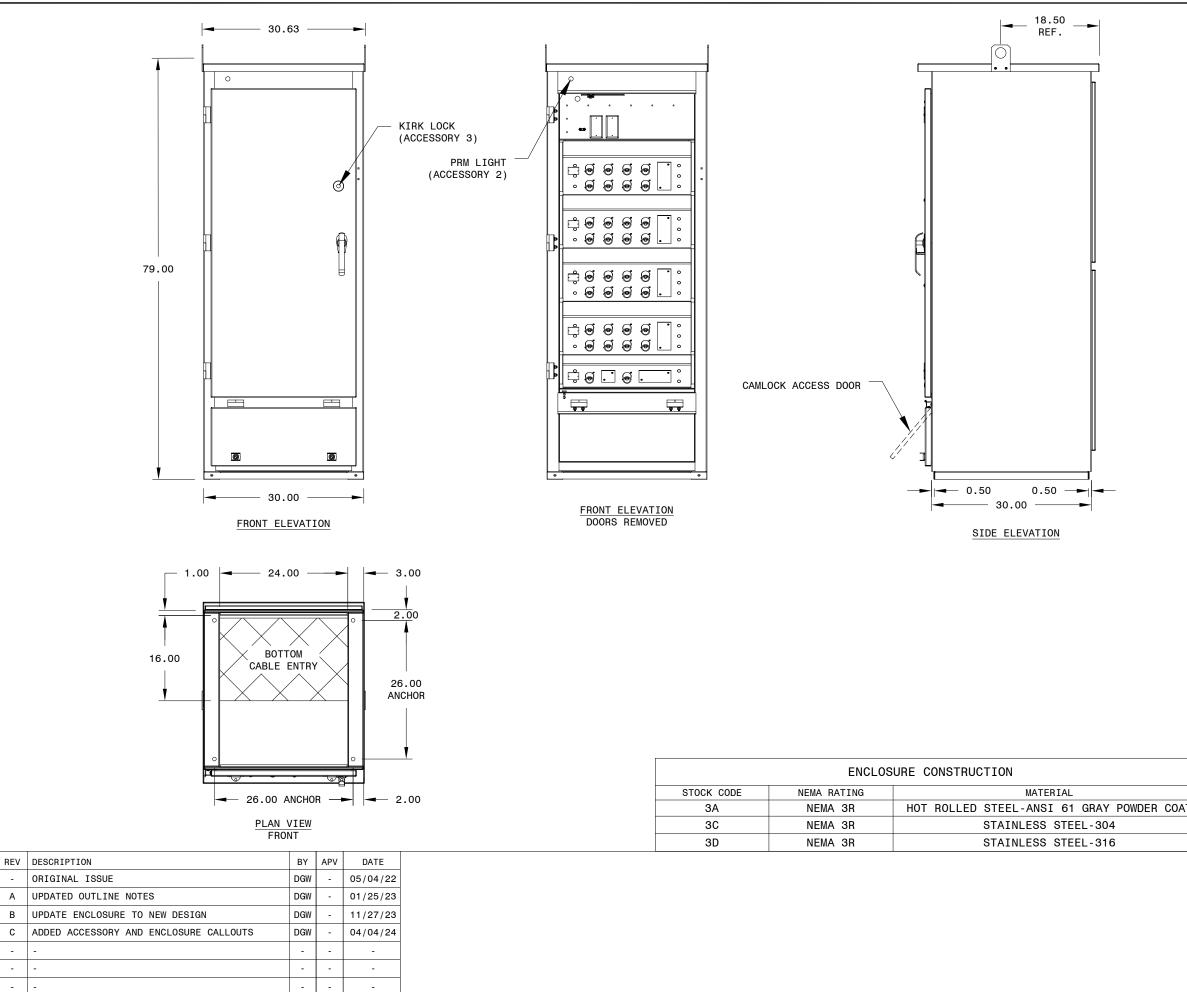
PLAN VIEW FRONT

REV	DESCRIPTION	BY	APV	DATE
-	ORIGINAL ISSUE	DGW	-	05/04/22
А	UPDATED OUTLINE NOTES	DGW	-	01/25/23
В	DIN RAIL ADDED FOR TB	DGW	-	04/18/23
-	-	-	-	-
-	-	-	-	-
-	-	-	-	-
-	-	-	-	-
-	-	-	-	-

# OUTLINE NOTES: 1) ENCLOSURE CONSTRUCTION: NEMA 3R 2) WALL MOUNT 3) CABLE ENTRY LOCATION: TOP AND SIDE 4) DOOR INFORMATION: MAIN DOOR:LEFT HAND HINGED, PADLOCKABLE, GASKETED WITH TWO ¼ TURN LATCHES CAM-LOCK ACCESS: BOTTOM HINGED, PADLOCKABLE, GASKETED WITH TWO ¼ TURN LATCHES 5) CAMLOCKS COLOR AND ARRANGEMENT PER NATIONAL ELECTRIC CODE (NEC) MANUFACTURER & SERIES: CROUSE-HINDS "J" SERIES E1016, 400A RATING, ALL AMPACITIES, OR EQUIVALENT 6) ALL DIMENSIONS EXPRESSED IN INCHES 7) ESTIMATED WEIGHT: 250LBS



	CABLE TERM	INATIONS				
AMPERAGE	TYPE	CON	CONNECTION			
400A	PHASE/NEUTR	AL				
400A	GND					
0000	PHASE/NEUTR					
800A	GND	NEM#	A 2 HOLE			
	PHASE/NEUTR	AL				
1200A	GND					
TITLE: QUICK CONN	ECT CABINET					
QCC UP TO	1200					
DWG NUMBER QCC120	0-M001					
	AKE SHOI	RE ELECTR				
SCALE: - CRE	ATED BY:DGW	APV: -	REVISION: B			
THIS DOCUMENT IS COPYRIGHT LAW, DISTRIBUTI IS PROHIBITED WITHOUT	S THE PROPERTY OF Lake Shor ON AND REPRODUCTION OF THI PRIOR WRITTEN PERMISSION F	e Electric LLC. UNDER S DOCUMENT, IN WHOLE OR IN P ROM Lake Shore Electric LLC.	ART, PG 0F 1			



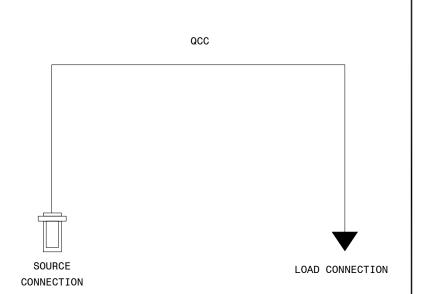
-

-

-

-

- OUTLINE NOTES; 1) ENCLOSURE CONSTRUCTION:NEMA 3R
- 2) FREESTANDING
- 3) CABLE ENTRY LOCATION: BOTTOM
- 4) DOOR INFORMATION: MAIN DOOR:LEFT HAND HINGED, PADLOCKABLE, GASKETED WITH 3-POINT LATCHING CAM-LOCK ACCESS: TOP HINGED, PADLOCKABLE, GASKETED WITH ONE  $\frac{1}{4}$  TURN LATCH 5) ALL DIMENSIONS EXPRESSED IN INCHES
- 6) CAMLOCKS
  - A) COLOR AND ARRANGEMENT PER NATIONAL ELECTRIC CODE (NEC)
  - B) MANUFÀCTURER & SERIES: CROUSE-HINDS "J" SERIES
- E1016, 400A RATING, ALL AMPACITIES, OR EQUIVALENT
- 7) ESTIMATED WEIGHT: 600LBS



ł	AMPERAGE	ТҮРЕ	CONN	IECTION				
ł		PHASE/NEUTRAL						
	1600	GND						
	0000	PHASE / NEUTRAL						
	2000	GND						
-	0000	PHASE/NEUTRAL	NEMA	2 HOLE				
	3200	GND						
	40001	PHASE/NEUTRAL	-					
	4000A	GND						
	TITLE: QUICK CON	NECT CABINET						
	QCC UP TO 4000							
	DWG NUMBER QCC40	00-M001						
		LAKE SHORE	ELECTRI					
		BEDFORD, OHIO U.S.A.						
		REATED BY: DGW APV:		REVISION: C				